

## Warewashing green&clean hood type Dishwasher with Drain Pump, Detergent Dispenser & Continuous Water Softener

ITEM #		
MODEL #		
NAME #		
SIS #		
AIA#		



505105 (EHT8WSG)

Hood Type Dishwasher, with single skin manual hood, atmospheric boiler, built-in continuous water softener, built-in detergent dispenser, rinse aid dispenser and drain pump, 80r/h

# **Short Form Specification**

## Item No.

304 Stainless steel construction to include single skin hood, external, front and side panels, wash tank, tank filter plus wash and rinse arms. Uses 2 liters of clean water per final rinse cycle. 84°C rinse temperature and pressure guaranteed by AISI 304 built in atmospheric boiler and built in rinse booster pump. Washing performance is guaranteed by a powerful 0.8 kW wash pump and upper and lower stainless steel revolving washing spray arms. The unit shall include Continuous Water Softener, drain pump, detergent and rinse aid dispenser pumps and is equipped with flexible fill hoses. Convertible from straight to corner operation and delivered on height-adjustable feet.

### **Main Features**

- Built-in atmospheric boiler sized to raise incoming water to a minimum of minimum 84 °C for sanitizing rinse. No external booster is required. Constant temperature of 84 °C throughout the rinsing cycle regardless of the network's water pressure.
- Unique temperature interlock guarantees required temperatures in both the wash and final rinse in case of emergency cold water feeding.
- Incorporated Soft Start feature to offer additional protection to more delicate items.
- Slanted wash arms to avoid detergent-filled wash water dropping on clean dishes after the rinsing phase, thus guaranteeing ideal washing results.
- Cycle may be interrupted at any time by lifting the hood
- Automatic self-cleaning cycle and self-draining vertical wash pump and boiler to avoid bacteria proliferation.
- State-of-the-art electronic controls with built-in programming, self-diagnostics for serviceability and automatic interior self-cleaning cycle.
- Built-in rinse aid and detergent dispenser with automatic initial and continuous cycle loading for perfect result while minimizing service and maintenance needs.
- Boiler power setting from control panel to facilitate technician's operation when reducing total installed power, thus avoiding the need of machine opening.
- Three phase electrical connection, convertible to single phase on-site.
- IP25 protection against water jets, solid objects and small animals (larger than 6 mm).
- Continuous Water Softener (CWS) to ensure that 100% of the water entering the dishwasher is softened thus providing spot-free results.
- Automatic regeneration of CWS during the wash cycle, based on water consumption, guarantees non-stop dish washing.
- NSF/ANSI 3 and DIN 10512 compliant.
- Maximum capacity per hour of 80 racks or 1.440 dishes (High productivity mode) easy to switch to 63 racks or 1.134 dishes (NSF/ANSI 3 mode) by pressing a button.
- 45/84/150 seconds cycles (High productivity mode); 57/84/150 seconds cycles (NSF/ANSI 3 mode).

#### APPROVAL:





## Warewashing green&clean hood type Dishwasher with Drain Pump, Detergent Dispenser & Continuous **Water Softener**

## Construction

- Heavy duty Stainless steel construction. Internal cavity as well as exterior panels are in 304 series Stainless steel.
- Pressed tank in front position to facilitate cleaning.
- Single skin hood supported by 3 springs to ensure smooth **Optional Accessories** movement and guarantee operator safety.
- Specially designed Stainless steel wash/rinse arms and nozzles provide superior cleaning action.
- Revolving interchangeable Stainless steel wash/rinse arms above and below the rack, screw out for simple clean up.
- Pre-arranged for on-site HACCP implementation and Energy Management device.
- Element protection from dry fire and low water.
- Unit to include drain, detergent and rinse aid dispenser pumps

## Sustainability

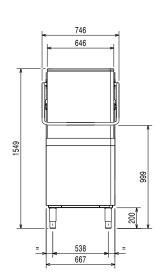
- Requires only 2 liters of water per washing cycle thus ensuring low energy, water, detergent and rinse aid consumption.
- The machine can be connected to cold water.

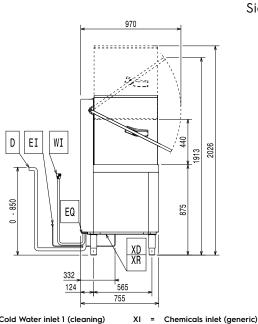
## **Included Accessories**

- 1 of Yellow cutlery container PNC 864242
- 1 of Basket for 18 dinner plates yellow PNC 867002

Optional Accessories		
• Kit 8 plastic boxes for cutlery - yellow	PNC 780068	
<ul> <li>Connectivity kit for Single Skin Hood Type Dishwashers (ECAP)</li> </ul>	PNC 864006	
Stainless steel inlet hose kit	PNC 864016	
• Kit to measure total and partial water hardness	PNC 864050	
<ul> <li>Yellow cutlery container</li> </ul>	PNC 864242	
<ul> <li>CLEAR BLUE Filtering System kit for single skin hood type</li> </ul>	PNC 864329	
<ul> <li>Filter for total demineralization</li> </ul>	PNC 864367	
<ul> <li>Front control panel for single skin hood type dishwasher</li> </ul>	PNC 864374	
<ul> <li>Pressure reducer for single tank dishwasher</li> </ul>	PNC 864461	
<ul> <li>Kit of rack and support to wash fryer basket</li> </ul>	PNC 864463	
<ul> <li>Kit of 100mm feet for Hood Type Dishwasher</li> </ul>	PNC 864464	
<ul> <li>Connecting kit for duet manual hood type dishwasher</li> </ul>	PNC 865264	
<ul> <li>Feet for Hood type dishwashers - marine</li> </ul>	PNC 865492	
<ul> <li>Extra heavy rack support for hood type dishwasher</li> </ul>	PNC 865493	
• Kit 4 plastic boxes for cutlery - yellow	PNC 865574	
• Basket for 6 trays 530x370 mm - red	PNC 866743	
• Basket for 12 soup bowls - green	PNC 867000	
• Basket for 18 dinner plates - yellow	PNC 867002	
<ul> <li>Basket for 48 small cups or 24 cups - blue</li> </ul>	PNC 867007	
<ul> <li>Basket for bulk cutlery-capacity: 100 pieces - brown</li> </ul>	PNC 867009	
<ul> <li>Cover rack for small and light items (500x500 baskets)</li> </ul>	PNC 867016	
• Baskets for 25 tilted glasses (h 120 mm - diam 80 mm) - blue	PNC 867021	
• Basket for 16 vertical glasses (h 70 mm - diam 100 mm) - blue	PNC 867023	
Basket semi-professional 500x500x190mm	PNC 867024	
• Baskets for 16 tilted glasses (h 220 mm - diam 100 mm) - blue	PNC 867040	







Rinse aid connection

Top

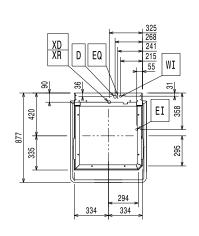
Cold Water inlet 1 (cleaning)

D Drain

ΕI Electrical inlet (power)

Electrical Outlet ΕO HWI Hot water inlet wı Water inlet

ΧD Detergent connection



## **Electric**

Front

Side

Supply voltage:

505105 (EHT8WSG) 400 V/3N ph/50 Hz Convertible to: 230V 1N~; 230V 3~

Default Installed Power: 9.9 kW Reducible Installed Power:\* 6.9 kW

**Boiler Heating Elements** 

9 kW Power: **Boiler Reducible To:\*** 6 kW Tank heating elements: 3 kW 0.8 kW Wash pump size:

### Water:

10-65 °C Water supply temperature\*: Drain line size: 20.5mm 0.5-7 bar Inlet water supply pressure:

Water consumption per 2 cycle (It): 12 Boiler Capacity (It): Tank Capacity (It): 24

## Key Information:

N° of cycles:

**Duration cycle:\*** 45/84/150 sec.

**Duration cycle - NSF/ANSI** 

3 compliant: 57/84/150 sec.

1440

Racks per hour:\* 80

Racks per hour - NSF/ANSI 3 compliant: 63

Dishes per hour:\* Dishes per hour - NSF/ANSI

3 compliant: 1134

Wash temperature: 55-65 °C

Wash temperature - NSF/

ANSI 3 compliant: 75 °C 84 °C Rinse temperature: External dimensions, Width: 746 mm External dimensions, Depth: 755 mm External dimensions, Height: 1549 mm Net weight: 106 kg Shipping weight: 126 kg Shipping volume: 1.21 m<sup>3</sup>

Packaging size

(WxDxH): 920x760x1730 mm

- \* According to market standard, the productivity is declared at an inlet water supply temperature of  $50^{\circ}\text{C}$  . If the water is supplied at  $65^{\circ}\text{C}$ , the power can be reduced by 3 kW without any loss in productivity.
- \*\* When connected to cold water, the cycle time will be prolonged accordingly. The machine will have productivity per hour of 48 racks at 10°C supply temperature or 55 racks at 20°C supply temperature

#### Air Emission:

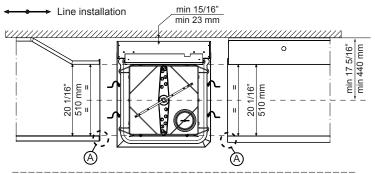
Latent heat: 500 W Sensible heat: 2000 W

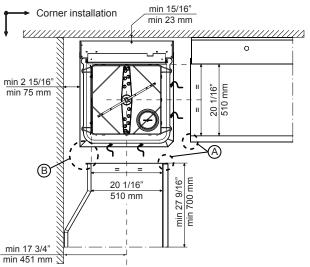
## Sustainability

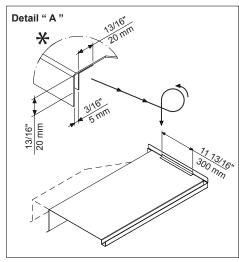
Noise level: <68 dBA

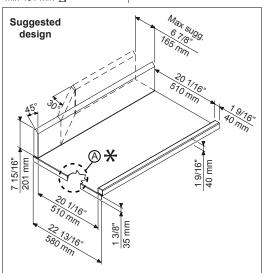


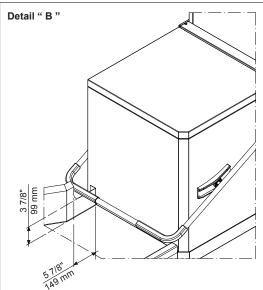
## Recommended table connection











All tables must be connected to the dishwashing units according to local regulations and industry standards which may differ from the recommendations herein suggested. Electrolux Professional is not liable for any failure in complying with local design standards.

Doc Nr: 59566BF00











